Audit of use of IV bisphosphonates in people living with HIV

Silma Shah¹, Margherita Bracchi¹, William Hurt¹, Qingwei Zhang², Ana Milinkovic¹ Chelsea & Westminster Hospital NHS Foundation Trust, London, UK

²Imperial College School of Medicine, London, UK

Background

- PLWH are at increased risk of osteoporosis/ osteopenia/ fragility fractures;
- · Risk factors for osteoporosis and fragility facture s are older age, low body weight, low muscle mass, corticosteroid use, and hypogonadism, smoking and high alcohol intake:
- · With the initiation of ART there is an overall decrease in bone mineral density (BMD) over the first 48 to 96 weeks; tenofovir disoproxil fumarate (TDF) and protease inhibitors (PIs) have been associated with a decrease in BMD;
- BHIVA guidelines recommend clinicians to perform a FRAX score in PLWH > 50 years, BMD in patients at increased risk of fracture, their vitamin D/parathyroid hormone status assessed, and their ARVs reviewed1;
- IV bisphosphonate treatment is indicated for patients with FRAX score > 20%, who have had baseline renal function tests, and serum corrected calcium, vitamin D and phosphate levels measured. Its important that patients are aware that dietary calcium intake should be more than 700mg/day;
- It is known that administration of IV bisphosphonates is superior to switching TDF to TAF in PLWH 2;
- · Zoledronic acid at 5 mg intravenously once yearly is approved for the treatment of osteoporosis in PLWH at increased risk of fracture, including those with a
- IV Bisphosphonate therapy has also been associated with jaw necrosis and atypical fracture in 0.01% of patients 3;
- · However, a clear prescribing policy for use of IV bisphosphonates in the setting of HIV has not yet been established.

- · Retrospective data collection was carried out on PLWH receiving IV bisphosphonate therapy on the Gazzard Day Unit at Chelsea & Westminster Hospital to evaluate safety outcomes and duration of treatment;
- Search included all patients who had received at least one dose of IV ibandronic or zoledronic acid between Jan 2015 and Dec 2017;

ARVs at time of

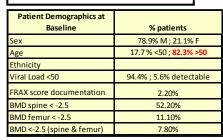
· Each patient's notes were reviewed for: FRAX score documentation, BMD and reason for treatment initiation; ARVs at time of diagnosis of osteoporosis/ bisphosphonate initiation; vitamin D & calcium serum levels and renal function; ARV regimen changes; duration of IV bisphosphonate therapy; follow/up BMD; any adverse events secondary to IV bisphosphonate treatment.

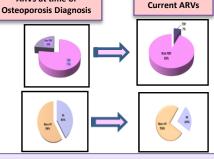
Results

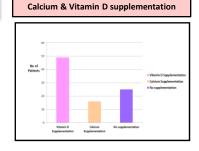


Safety Parameters measured prior	
to IV bisphosphonate	% Patients meeting safety
administration	parameters
Renal function (CrCl > 60ml/min)	100%
Serum corrected calcium (2.20 -	
2.60mmol/L)	100%
Serum phosphate (0.8 - 1.5mmol/L)	100%

No patients were found to have experienced adverse effects secondary to IV bisphosphonate therapy.








Conclusions

- PLWH are at higher risk of osteoporosis due to a combination of traditional risk factors, including lifestyle, and continuous antiretroviral treatment;
- There were no reported AE secondary to IV bisphosphonates in our patients
- As a result of this audit and to ensure better management and monitoring of patient receiving IV bisphosphonates, a multidisciplinary approach was taken including the creation of a policy, forms, PILs and patient reminder cards (in accordance with NICE).
- Use of IV bisphosphonates in PLWH with be reaudited in 12 months to review strategies put into place.

Strategies to Improve Practice



References

- BHIVA guidelines on the routine investigation and monitoring of HIV-1 positive adults. (2016).
- Brown T, Yin M, Gupta S, Short W, et al. Combined effects of bisphosphonates & TDF->TAF switch in HIV positive adults with low BMD. (2018).
- Summary of Product Charateristics, Zoledronic acid 4mg/5ml concentrate for solution for infusion (Intrapharm Laboratories Limited). Updated 2017.